TUTORING ENGLISH AS A SECOND LANGUAGE

Tutorat par les pairs en anglais langue seconde



Pronouns and Possessive Adjectives

Tutee Lesson





Note

The pronouns and possessive adjectives have been divided up into the following mini-units:

subject and object pronouns
possessive pronouns and possessive adjectives
reflexive pronouns

- Use the incomplete pronoun and possessive adjective chart for STEP 2 at the end of the unit if you want to cover all the pronouns and possessive adjectives together.
- A chart of the French pronouns and possessive adjective follows.

TUTORING ENGLISH AS A SECOND LANGUAGE: SUBJECT and OBJECT PRONOUNS

STEP 1: Assessment (Subject and Object Pronouns)

· What do you know about subject and object pronouns?

STEP 2: Theory

Subject Pronouns

- What is the subject pronoun in the image?
- Do subject pronouns usually come before or after the verb?

FORM: Replace the words in **bold** with the correct subject pronoun.

1. xxxx	1. I see Tristan.		
2. xxx	2. You see me.		
3. Tommy sees you.	3. sees you.		
4. Maud sees Julie.	4. sees Julie.		
5. The dog sees the puppies.	5. sees the puppies.		
6. You and I see the dog.	6. see the dog.		
7. Maud and Julie see you and me.	7. see you and me.		

Useful Expressions

- How do you say _____ in English?
- Could you repeat, please?
- I don't understand.



TUTORING ENGLISH AS A SECOND LANGUAGE: SUBJECT and OBJECT PRONOUNS

Object Pronouns

- · What is the object pronoun in the image?
- Do subject pronouns usually come before or after the verb?

FORM: Replace the words in **bold** with the correct object pronoun.

- 1. I see the new car.
- **2.** XXX
- **3.** XXX
- 4. Maud sees Julie.
- **5.** The dog sees **the puppies**.
- 6. You and I see Tristan.
- 7. Maud and Julie see you and me.

- 1. I see
- You see me.
- 3. Tommy sees you.
- 4. Maud sees
- 5. The dog sees
- 6. You and I see
- 7. Maud and Julie see



STEP 3: Controlled and Communicative Exercise.

EXERCISE 1: Point to the subject or object in the questions and then fill in the blanks with the correct subject or object pronoun and explain your answer. Then, ask each other the questions.

1. Where does your favourite aunt live? lives in Calgary.

2. Are your parents in their forties? Yes, are.

3. Does your mother like to eat chocolate? Yes, likes to eat

TUTORING ENGLISH AS A SECOND LANGUAGE: SUBJECT and OBJECT PRONOUNS

EXERCISE 2: Change the words in **bold** to the correct subject or object pronoun.

1. Mathis doesn't like vegetables. Explain your answers.

• Do you like vegetables?	
What is your least favourite vegetable?	
2. Delphine and Olivier see their nephew every weekend.	
Do you like vegetables?	
What is your least favourite vegetable?	
3. Yasmine and I eat our lunch at McDonald's once a week.	
How often do you eat at McDonald's?	
What do you usually order?	

Step 4: Production Task

EXERCISE 3: Take turns asking and answering the questions orally. In your answer, change the words in **bold** to an object pronoun.

Example:

Tutor: How often do you go to English class?

Tutee: I go to it every week.

Tutor: Ask me.

Tutee: How often do you go to English class?

Tutor:

- 1. How often do you talk to your best friend?
- 2. How often do you empty the dishwasher?
- 3. How often do you go out with your friends?
- 4. How often do you text your mother?
- 5. How often do you see your father?

Step 5: Review

· What new words have you learned so far?

Note

 Make sure you use an object pronoun in your answer.

TUTORING ENGLISH AS A SECOND LANGUAGE

Tutorat par les pairs en anglais langue seconde



Possessive Adjectives and Possessive Pronouns

Tutee Lesson





STEP 1: Assessment

What do you know about possessive adjectives and possessive pronouns?

STEP 2: Theory

- · What is the possessive adjective in the dialogue?
- · Does a possessive adjective go before a noun?
- What does the possessive pronoun (mine) in the dialogue replace?
- Does a possessive pronoun go before a noun?
- When you want to know who an object belongs to, do you use "whose" or "who's"?

Useful Expressions

- How do you say _____ in English?
- Could you repeat, please?
- I don't understand.



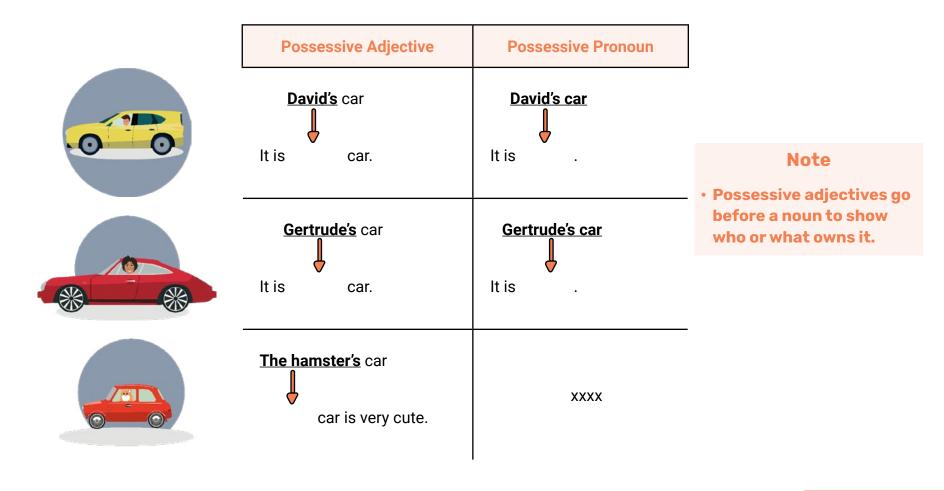
FORM: Fill in the blanks with a possessive adjective or possessive pronoun. In this exercise, the subject of the sentence (I, you, he, etc.) ate the lunch.

Possessiv	ve Adjectives	Possessive Pronouns		
1. I ate	lunch.	1. I ate . (my lunch)		
2. You ate	lunch.	2. You ate .		
3. He ate	lunch.	3. He ate .		
4. She ate	lunch.	4. She ate .		
5. It (the mouse) ate lunch.		5. There is no possessive pronoun for "it".		
6. We ate	lunch.	6. We ate .		
7. They ate	lunch.	7. They ate .		

page 8

STEP 3: Controlled and Communicative Exercise.

EXERCISE 1: Replace the underlined words with a possessive adjective or possessive pronoun.



TUTORING ENGLISH AS A SECOND LANGUAGE: POSSESSIVE ADJECTIVES and POSSESSIVE PRONOUNS

EXERCISE 2: Choose the correct possessive adjectives or possessive pronouns.

- 1. This is not *my/mine* smart watch. It's *her/hers*. Explain your answer.
 - Do you have a smart watch?
 - Do you like it? Or Do you want to buy one?
- 2. It's theirs/their suitcase, not our/ours.
 - · Do you have your own suitcase?
 - · How often do you use it?
- 3. She loves her/hers new haircut, but I don't like mine/my.
 - Do you like your haircut?
 - · How often do you get it cut?
- 4. Jack never fights with her/his sister. In fact, he gets along with all her/his brothers and sisters.
 - Do you get along with your siblings (brothers and sisters)?
 - · How often do you spend time with them?

EXERCISE 3: What do you know about the following celebrities?

- Drake (Aubrey Drake Graham)
- Serena and Venus Williams
- Talyor Swift
- · P.K. Subban

Note

 If you don't know anything about these celebrities, look them up on the Internet.

TUTORING ENGLISH AS A SECOND LANGUAGE: POSSESSIVE ADJECTIVES and POSSESSIVE PRONOUNS

EXERCISE 4: Fill in the blanks with the correct possessive adjectives or pronouns.

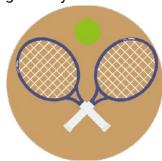


- A: Whose rackets are they?
- B: They are Venus and Serena's rackets.
- A: Are they really rackets?
- B: Yes, they are
- A: Are you kidding?
- B: Yes, I am! They belong to my brother.



- A: Whose skates are they?
- B: They are P.K.'s skates.
- A: Are they really skates?
- B: Yes, they are
- A: You have got to be kidding me!
- B: Of course, I am. I bought them for myself. They are

- A: Whose necklace is it?
- B: It's Drake's.
- A: Is it really ?
- B: Yes, it is necklace.
- A: I don't believe you!
- B: Well, I was just joking. It's my mother's.



- A: Whose guitar is it?
- B: It's Taylor's.
- A: Is it really guitar?
- B: Yes, it is
- A: Really?
- B: No, I'm just teasing you. I bought it for you. It is



Step 4: Production Task

EXERCISE 5:

- Find some pictures on your phone of yourself and your friends.
- · Take turns asking each other questions about the objects and clothing in the pictures using the question word "whose."
- Answer with a possessive adjective or possessive pronoun.
- Expand on your answers with more details about the person or the object

Example:

- A: Whose glasses are they?
- B: They are hers. She is my best friend. We don't see much of each other because she lives in Quebec City....

Step 5: Review

What new words have you learned so far?

TUTORING ENGLISH AS A SECOND LANGUAGE

Tutorat par les pairs en anglais langue seconde



Reflexive Pronouns

Tutee Lesson





TUTORING ENGLISH AS A SECOND LANGUAGE: REFLEXIVE PRONOUNS

STEP 1: Assessment

· What do you know about reflexive pronouns?

STEP 2: Theory

- When the subject and the object are the same person in a sentence, which type of pronoun do you need?
- What is the reflexive pronoun in the image? Why?

Note

- Don't do reflexive pronouns if you have trouble with the other pronouns and possessive adjectives.
- Do the "Final Pronoun Production Task" instead.



FORM: Fill in the blanks with the appropriate reflexive pronoun.

Reflexive Pronouns			
l love			
You love	We love		
100 1006	You love		
He loves			
She loves	They love		

STEP 3: Controlled and Communicative Exercise.

EXERCISE 1: Fill the blanks using reflexive pronouns.

- 1. He looks at a lot when he is on Zoom.
 - Do you look at yourself a lot when you are on Zoom?
- 2. We had a great time in Vancouver. We really enjoyed
 - Do you always enjoy yourself when you go on a trip?
- 3. My neighbours are very selfish. They only think about
 - Do you only think about yourself?

Step 4: Production Task

EXERCISE 2: Ask and answer the following questions.

- 1. What do you like to do by yourself?
- 2. Do you think students prefer to do projects in teams or by themselves? Why?
- 3. Are you proud of yourself for getting into CEGEP?

Step 5: Review


· What new words have you learned so far?

Final Pronoun Production Task

EXERCISE 1: Write the names of your grandparents, parents, brothers, etc. in the family tree below or draw your own. Then, take turns sharing information about each person.

Example

My father's name is Rafik. He is 52 years old..... I love him very much... Now tell me about your father.



TUTORING ENGLISH AS A SECOND LANGUAGE: REFLEXIVE PRONOUNS

Step 5: Review

- What new words did you learn today?
- Fill in the blanks with the appropriate pronoun or possessive adjective that you would use to talk about a woman named Emily. The subject pronoun is done for you.

Subject Pronoun	Object Pronoun	Possessive Adjective	Possessive Pronoun	Reflexive Pronoun
She		coat		

Note

Write down the words you learned today and study them.

English Pronouns and Possessive Adjectives Chart

Note

 This chart can be used during the theory if you want to cover all the pronouns and possessive adjectives at once.

• Fill in the chart with the appropriate pronoun or possessive adjective.

Subject Pronouns	Object Pronouns	Possessive Adjectives	Possessive Pronouns	Reflexive Pronouns
I		food		
You		food		
He		food		
She		food		
It		food	xxxx	
We		food		
You		food		
They		food		
Go before a verb.	Go after a verb	Go before a noun.	Never go with a noun.	Use when subject & object are the same person.
Bob loves Sue. He loves Sue.	Bob loves Sue. He loves her.	He loves Sue's car. He loves her car.	He loves her car. He loves hers.	He loves himself.

French Pronouns and Possessive Adjectives

Subject Pronouns	Object Pronouns	Possessive Adjectives	Possessive Pronouns	Reflexive Pronouns
Je	me	ma/mon/mes	le mien/la mienne/les miennes	me
Tu	te	ta/ton/tes	le tien/la tienne/les tiens	te
11	le	son/ses	le sien/les siens	se
Elle	la	sa/ses	la sienne/les siennes	se
Nous	nous	nôtre/nos	le nôtre/la nôtre/les nôtres	nous
Vous	vous	votre/vos	le vôtre/la vôtre/les vôtres	vous
lls/Elles	les	leur/leurs	le leur/la leur/les leurs	se